





CC

Your yacht is an extension of yourself. A statement of your lifestyle. She needs to deliver unforgettable experiences for you, your family and friends. Every Princess yacht is designed with our forward-thinking mentality and crafted with meticulous attention to detail. So whether you're dashing across the water or moored in your favourite bay, you will recognise the difference our design and details make, inside and out.


Experience the exceptional.



CRAFTED IN PLYMOUTH

Perched on the edge of the English Channel lies the city of Plymouth, where we established our home in 1965. Today Princess shipyards cover an area of over 1.1 million square feet, an area rich in British maritime heritage. In fact, South Yard, where our X Class Super Flybridge yachts are constructed, is a former naval yard dating back to the 17th century. From the outset, our goal has been to meticulously sculpt our yachts around our owners' enjoyment of them. Such dedication and attention to detail resonates deeply with our Plymouth craftspeople.

Over 3,000 people, each possessing a mastery of their skill, fastidiously realise this vision in our shipyards. Through a culture of innovation, our yachts are not only some of the most technically-advanced in the world but also the most beautifully realised.



BEAUTY IS ALWAYS IN THE DETAIL

We are determined to develop ever more ingenious ways to ensure every last millimetre of your boat is ergonomically sound, highly practical, and spatially perfect. Once our team of naval architects, designers and engineers have determined a design, our craftspeople fastidiously bring it to life. Every beautiful detail is crafted and finished within our Plymouth shipyards. This enables us to consistently monitor quality throughout each build. Seeing is believing though, so we invite future owners to pay us a visit and see beauty in progress through their own eyes.



























The all-new Princess F58 is the latest addition to the acclaimed F-Class series and is unmistakably Princess. Elegant lines, exceptional space and a level of specification and standard of finish normally reserved for much larger craft. This is no truer than with her exterior spaces which have been designed with sociability and relaxation very much in mind. From the vast flybridge that has been designed to maximise guest space, to the foredeck 'terrace' which is large enough to entertain or simply offer a tranquil place to relax, and is a very popular feature borrowed from our larger yachts. Or, the generous cockpit that flows seamlessly into the saloon and down on to the bathing platform which is itself equipped with seating and an optional BBQ to create a mini beach club adjacent to the water.









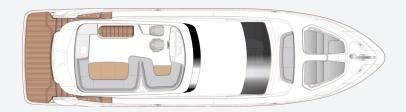
Inside, the interior blends meticulous craftsmanship with a contemporary, yet timeless design that flows throughout her spacious accommodation. The saloon is surrounded by panoramic windows filling the space with natural light and connecting effortlessly to the outside. The fully equipped galley is situated aft of the saloon and links the cockpit and interior dining spaces making this a highly sociable layout.

On the lower deck are three beautifully detailed cabins including a spacious forward VIP guest cabin, a twin to starboard, which can be converted into a third double, and a full-beam owner's stateroom featuring a 'superyacht' style ensuite bathroom and walk-in wardrobe which also make full use of her generous beam. The new Princess F58 truly is a yacht without compromise and is already proving to be a very popular addition to the F-Class family.

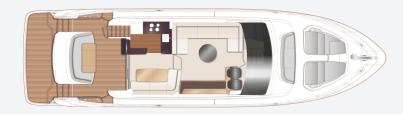








F58 Flybridge



F58 Main Deck



F58 Lower Deck

PRINCIPAL DIMENSIONS		
Length overall (incl. pulpit)	59ft 8in (18.20m)	
Length overall (excl. pulpit)	58ft 4in (17.77m)	
Beam	16ft 1in (4.90m)	
Draft (at full load) approx.	5ft 1in (1.54m)	
Displacement approx.	35,479kg (78,218lbs)*	
Fuel capacity	726 gal/872 US gal/3,300l	
Water capacity (excl. calorifier)	139 gal/166 US gal/630l	

	ENGINES	
MAN V8 1000 (2X1000mhp)		Speed range: 29-31 knots†

FULL SPECIFICATION

DECK FITTINGS

- Teak-laid transom platform, transom steps, cockpit deck, flybridge stairway and steps to side deck
- Reversible electric anchor winch with foredeck and main helm controls
- Stemhead roller with automatic anchor launch and retrieve
- Self-stowing anchor system incorporating one 32kg galvanised Lewmar Delta anchor with 40m of 9.5mm galvanised anchor chain
- Deck hatch access to chain locker 2
 lockers forward
- Stainless steel fairleads, with chafing plates (1 pair)
- Stainless steel bow, stern and spring cleats, with chafing plates (4 pairs)
- Stainless steel pulpit and guard rails
- PVC rubbing band with stainless steel insert
- LED deck level lighting
- Illuminated crown logo on transom
- Full set of IMO navigation lights

- Riding light
- Searchlight with remote controls
- Loudhailer (connected to VHF)
- Twin electric horns
- Ensign socket
- Fuel and water fillers (one per side)
- Black water holding tank dockside discharge connection
- Foredeck escape hatch
- Foredeck seating area with fender storage and drink holders (2)
- Foredeck sunbathing area incorporating fixed twin sunpads with integrated storage and drink holders (4)
- Foredeck sunpad covers
- Portside fender storage locker

COCKPIT AND BATHING PLATFORM

- Self-draining
- Fixed bathing platform
- Upholstered U-shaped seating
- Folding teak dining table with cup holders

(4)

- Stainless steel handrails
- LED overhead and deck level lighting
- Integral stairway to flybridge with teak-laid step treads
- LED lighting to step faces
- Life raft storage locker under flybridge stairs
- Rope storage
- Lockable gas strut assisted hatch to lazarette/engine room
- Locker containing remote fuel cocks, manual bilge pump with valve chest and manual controls for automatic fire extinguishers
- Transom top locker
- Twin transom gates leading to bathing platform
- Hot and cold flatwash transom shower
- 220/240v shore support inlet
- Cockpit cover

LOWER HELM

- Twin leather upholstered manual seat with fore and aft adjustment for helmsman
- Instrument console with controls incorporating engine instruments and fuel gauges
- Dual station instrument and controls console at lower helm
- 1.16" colour MFD incorporating GPS/ chartplotter, log, echo-sounder
- 2.9" MFD screen displaying engine instrumentation (including fuel levels and fuel flow)
- 3. Power-assisted electro-hydraulic steering
- 4. Adjustable steering wheel
- 5. High-speed magnetic compass
- 6. Electronic engine controls
- 7. Trim tab controls with indicators
- 8. Bow thruster control
- 9. Electric anchor winch remote control
- 10. Autopilot
- 11. Speed and distance log
- 12. Echo sounder with alarm
- 13. VHF with DSC R/T with intercom

- 14. Remote control searchlight
- 15. Horn button (to operate twin electric horns)
- 16. Audible and visual alarm engine warning system
- 17. Audible and visual alarm for bilge pumps
- 18. Engine room fire extinguisher warning system
- 19. Footrest
- Drink holders (3)
- Electric drop window (starboard)
- Toughened glass screen (clear for night vision)
- Windscreen wipers with freshwater windscreen wash
- Glove box to portside dash
- Exterior black mesh windscreen covers
- Bilge pump controls with visual pump running warnings
- 24v and 240v electrical control panel
- Riding light, helm and navigation light control switches
- USB charging points (2) (USB-A and USB-C)
- LED overhead lighting (24v) and night

lighting

- Fitted carpet

FLYBRIDGE

- Dual station instrumentation and controls (see Lower Helm Position)
- Power assisted electro-hydraulic steering with adjustable steering wheel
- Wind deflector screens
- Twin manual helm seats with fore and aft adjustment for helmsman
- Audible and visual alarm for bilge pumps
- Engine room fire extinguisher warning system
- Clear view hatch to aft cockpit
- Access stairway to aft cockpit
- Stainless steel handrails
- Stainless steel handrail around flybridge hatch
- Top loading cool box in navigators pedestal moulding
- Small U-shaped seat (starboard), with conversion to sunpad
- U-shaped upholstered seating area (starboard)

- Drink holders (8)
- Folding teak table with drink holders (4)
- Servery with sink, storage, electric barbecue and bin
- Fusion MS-SRX400 audio system, paired with Fusion Signature 7.7" waterproof speakers (2)
- LED deck level lighting
- USB-A charging points (2)
- GRP radar arch
- Twin matching whip aerials for VHF R/T and radio
- Covers to console and exterior furniture where appropriate

DECK SALOON

- U-shaped sofa (port) with storage drawers below
- Coffee table
- Electric drop window (port)
- Crockery storage drawer
- Sideboard unit with bottle and glass storage and refrigerator
- 50" LED TV on rise and fall
- Fusion MS-RA770 audio system, paired with

- Focal 100 ICW6 speakers (2)
- Panoramic tinted toughened glass windows port and starboard
- Manual Venetian blinds to all windows
- LED overhead and concealed lighting (24v)
- Access stairway to lower accommodation
- Fitted carpet

DINING AREA

- L-shape sofa to starboard
- Folding dining table
- Stainless steel framed sliding door to cockpit. Three panes with integrated hinging window aft of galley (one fixed pane, two sliding panes, one flip up window)
- 220/240v power outlets (1)
- USB charging points (2) (USB-A and USB-C)
- LED overhead and concealed (24v)
- Manual Venetian blinds to windows
- Manual blind to door
- Fitted carpet

GALLEY

- Galley counter top is Solid Surface in White (satin finish)
- 4-zone ceramic hob
- Hob extractor fan
- Twin top lockers
- Combination microwave/convection oven with grill
- Full height fridge/freezer (2701)
- Sink is stainless steel with mixer tap
- Waste bin
- Drawers and storage cupboards
- Corner galley storage bin (top loading) with work top lid
- 220/240v power outlets (4)
- Manual Venetian blinds to windows
- Timber-laid flooring (V-groove planked)

ACCOMODATION

- All cabins and bathrooms feature opening portholes
- All cabins feature 220/240v power points and USB charging points
- All bathrooms feature electric freshwater

toilets and 240v shaver points

OWNER'S STATEROOM

- Large double bed with bedside tables and drawers below
- Two-seater sofa to port, with cupboard storage
- Walk-in wardrobe to starboard with shelves and mirror
- Sideboard unit to starboard
- Pull out mirror to vanity draw in sideboard unit
- Fusion Apollo MS-RA670 audio system paired with Focal 100 ICW6 speakers (2)
- Panoramic windows including opening portholes
- Manual Venetian blinds to all windows
- LED overhead and concealed lighting (24v)
- Individual berth lights
- 220/240v outlets (2)
- USB charging points (4) (2x USB-A and 2x USB-C)
- Fitted carpet

EN-SUITE BATHROOM

- Solid Surface vanity top and thermoformed sink
- Mirror with medicine cabinet unit
- Storage lockers
- Shower compartment with automatic pump out
- Extractor fan
- Window with opening porthole
- Manual Venetian blind to window
- LED overhead and concealed lighting (24v)
- Bathroom accessories (toilet roll holder, toilet brush and holder, soap dispenser, toothbrush tumbler and robe hooks)
- Solid Surface flooring

FORWARD CABIN

- Large double bed with drawers below
- Half height mirror above sideliner, with storage behind (port)
- Wardrobe with shelves and mirror
- Top lockers
- Windows with opening portholes
- Manual Venetian blind to all windows

- Deck escape hatch
- LED overhead and concealed lighting (24v)
- Individual berth lights
- 220/240v outlets (2)
- USB charging points (4) two per side (2x USB-A and 2x USB-C)
- Fitted carpet

EN-SUITE BATHROOM/DAY HEAD

- Accessible from both the lobby/passage way and forward cabin
- Solid Surface vanity top and thermoformed sink
- Mirror with storage
- Storage lockers
- Shower compartment with automatic pump out
- Extractor fan
- Window with opening porthole
- Manual Venetian blind to window
- LED overhead and concealed lighting (24v)
- Bathroom accessories (toilet roll holder, toilet brush and holder, soap dispenser, toothbrush tumbler and robe hooks)
- Solid Surface flooring

STARBOARD GUEST CABIN

- Two single beds with drawers below
- Bedside table
- Wardrobe with shelves and mirror
- Top lockers
- Window with opening portholes
- Manual Venetian blind to window
- LED overhead and concealed lighting (24v)
- Individual berth lights
- 220/240v outlet (1)
- USB charging points (2) (USB-A and USB-C)
- Fitted carpet

LOWER LOBBY / PASSAGEWAY AREA

- Storage for detergent and laundry equipment
- Under-stair storage locker
- Double height storage locker
- LED overhead lighting (24v)

POWER AND DRIVE SYSTEMS

- Propeller shafts in Marinemet
- 5-bladed propellers in nickel aluminium bronze
- Bow thruster 170kgF with dual-station controls
- High speed balanced rudders
- Power-assisted steering system
- Trim tabs with indicators
- Cathodic protection for sterngear
- Sterngear, engines, fuel tank fillers, etc all electrically bonded
- Forward and aft engine room bulkheads and engine room headlining to be integrally bonded including insulation with acoustafoam layers
- High volume air intakes
- Engine room extractor fan with electronic time delay
- Engine exhaust silencers and water-cooled exhausts
- Engine beds integrally moulded with hull for strength and vibration absorption
- Engines flexibly mounted
- Automatic fire extinguisher with remote

override control

- Automatic and manual bilge pumps
- Engine room lighting
- Engine room access hatch and ladder
- Electronic engine and gear shift controls
- Fresh water supply point in engine room
- Dripless self-aligning shaft seals

ELECTRICAL SYSTEMS

24 Volt:

- 4 x heavy duty batteries for engine starting
- 4 x heavy duty auxiliary batteries
- Battery link facility with remote control at helm position
- Both battery banks are charged using a voltage sensitive relay that parallels both battery banks when a charging source is present
- 60-amp 24v float battery charger
- Remote battery isolator control switches at main switch panel position
- Circuit breakers on all circuits
- 12v voltage dropper/converters for certain navigation and radio circuits

 Princess Connect telemetry and maintenance system

220/240 Volt:

- European specification: 11kW @ 50Hz diesel generator, in own sound shields, water cooled and with specially silenced exhaust systems and with remote operation from main control panel
- USA specification: 11.5kW @ 60Hz diesel generator in own sound shields, water cooled and with specially silenced exhaust systems and with remote operation from main control panel
- Automatic fire extinguisher situated in engine room
- Shore power/generator change over control operated from main control panel
- Polarity check system
- Earth leakage safety trip
- Circuit breakers on all circuits
- All cabins feature 220/240v power points and USB charging points
- All bathrooms feature electric freshwater toilets and 240v shaver points

FUEL SYSTEM

- Twin fuel tanks in NS8 marine grade alloy with interconnection system 726 gal / 872 US gal / 3300 I capacity
- Fuel fillers to port and starboard decks
- High capacity duplex fuel filters/water traps with integral changeover valves
- Water warning sensors connected to warning lights at main helm position
- Remote fuel isolation controls in cockpit locker for main engines and generator
- Fuel gauges displayed on MFDs at both helm consoles

WATER SYSTEM

- Water tanks giving a water capacity (excl. calorifier) of 139 gal / 166 US gal / 630
 I capacity plus 73 litres hot water calorifier
- Water heated by engines and 3kW immersion heater
- Automatic water pump with filter
- Main circuit breaker at main switch panel
- Water level gauge
- Deck filler

Electric quiet flush toilet system linked to 69 gal / 83 US gal / 315 I black water tank, content gauge and manual overboard discharge, with macerator backup system as well as dockside discharge system

BILGE PUMPS

- Automatic/manual override electric bilge pumps in engine room (2), lazarette (2) and forward accommodation (6 in total)
- High capacity manual bilge system with valve system and suction points in the same areas
- Electric bilge pumps have controls and warning lights at main helm with audible alarm at flybridge helm

EXTINGUISHERS / FIRE CONTROL SYSTEMS

- Automatic engine room fire extinguisher system (with manual override) and warning system at main and flybridge helm positions providing automatic shutdown of engines, generators and ventilation fans
- Automatic fire extinguisher system under

- main helm
- Hand operated fire extinguishers (5) in owner's stateroom, forward and starboard guest cabin, galley and main helm position
- Additional extinguisher fitted when optional crew cabin is specified

OTHER STANDARD EQUIPMENT

- Ensign staff
- Fenders (6)
- Mooring warps (4)
- Tool kit
- Boat hook
- Anchor winch back up handle
- First Aid kit
- Bed covers supplied to all cabins (except optional crew cabin)
- Owner's manual and engine manual
- Ship's document case

FINISHES

 Teak-laid transom platform, transom steps, cockpit deck, flybridge stairway and steps to side deck

- Timber-laid flooring (V-groove planked) to galley
- Furniture in Rovere oak satin finish as standard (Silver oak satin finish, Ash satin finish or Walnut in satin or gloss finish available as an option)
- Solid Surface floors in all bathroom suites in guest accommodation
- Solid Surface wash basin vanity tops in all bathroom suites in guest accommodation
- Galley counter top in Solid Surface
- Exterior upholstery in white vinyl as standard, with optional upgrade to Comfort Exterior available
- Choice of high-quality carpets and upholstery fabrics from extensive range
- Manual blinds to all windows and portholes (except crew porthole)
- Optional crew cabin to have furniture in specified boat timber with fitted carpet.
 Crew bathrooms have Solid Surface vanity tops and GRP floors with tracking


































SAFEGUARDING YOUR SANCTUARY

Your yacht is your haven, so the wellbeing of you and your family is of upmost importance to us. That's why we offer the option of the 'Princess Lifeline' powered by MedAire. A 24/7 SOS service providing access to medical and security assistance. One phone call connects you to MedAire's team of over 200 global security experts and 80,000 accredited medical providers who can assist you in the event of a medical or travel safety emergency. You can relax on board knowing everything is taken care of.









Princess is proud to partner with a few exclusive brands who share our vision and brand values, and deliver exceptional experiences to their customers. To celebrate our 50th anniversary, **SEABOB** created a Limited Edition collection which was the start of a unique relationship with this successful marine brand. The success of our 50th anniversary limited edition SEABOB marked the start of a unique relationship with this successful marine brand. We have since collaborated on a collection of limited edition designs as the perfect complement to your Princess yacht.

As we evolve our technology offering on each and every Princess, our partnership with **NAIM** provides world class audio visual systems that continue to rewrite the audiophile rule book.







Princess was honoured to become the first luxury yacht manufacturer to officially collaborate with **The Marine Conservation Society**. It's our way to support and sustain marine ecology, securing an environment for future generations to discover and explore.

With a shared passion for sustainability and ocean conservation, we recently partnered with **Ecoworks Marine** to help tackle the challenge of creating a more environmentally friendly approach to yacht cleaning. In a first for the industry, Ecoworks Marine have developed their 'Preserve the Living Seas' range, a unique collection of cleaning products that are fully biorenewable, quickly biodegradable and sustainably formulated.

Williams Jet Tenders are our provider of choice, with every Princess yacht designed to accommodate the models in their range.



We are proud partners of the **Salcombe Distilling Company.** Inspired by the coastal vitality of Salcombe and its shipbuilding heritage, Salcombe Distilling Co. creates exceptional spirits at its waterside distillery on Island Street, Salcombe; one of the world's only distilleries directly accessible by boat. The partnership will see Princess Yachts and Salcombe Distilling Co. collaborate at events around the world.





Our priority is to be considered the best by our owners, but recognition by independent experts through a number of prestigious awards has given Princess and our craftspeople a tremendous sense of pride.



Oceanway China Yacht Awards

Best of the Year 24-30m Superyacht Most Popular Award 24-30m X95

Oceanway China Yacht Awards

Best Layout 60-80ft motor yacht Y72 2022

Oceanway China Yacht Awards

Best Layout 45-60ft motor yacht F45 2022

Motor Boat Awards

Best Flybridge up to 60ft F45 2022

Motor Boat Awards

Best Flybridge over 60ft Y72 2022

Robb Report

Best of the Best Yacht X95 2021

IBI Boat Builder Awards

Best Apprenticeship Scheme
Princess Royal Training Award
Apprentice Scheme
2020

World Yachts Trophies

Best Shipyard 2019

The Sunday Times Profit Track 100

Best Brand Award
Princess Yachts Limited
2019

Motor Boat Awards

Best Flybridge up to 60ft F55 2019

Asia Pacific Boating Awards

Best Yacht Design Innovation R35 2019

IBI Boat Builder Awards

Retail Marketing Initiative R35 Communications Campaign 2018

World Yachts Trophies - Yachts France

Best Layout 45-62' F55 2018

Asia Boating Award

Best Sportscruiser over 55ft V65 2018

Motor Boat Awards

Sportscruisers over 45ft S60 2018

Asia Boating Awards

Best Sportscruiser up to 45ft V40 2017

Motor Boat Awards

Sportscruiser over 45ft V58 2017

Motor Boat Awards

Flybridge over 55ft 75 Motor Yacht 2017

World Superyacht Awards

Semi-Displacement & Planing Two Deck Motor Yacht Antheya 35M 2016

Asia Boating Awards

Best Production Motor Yacht (15m-24m) 75 Motor Yacht 2016








With an extensive network of distributors around the globe, we are able to bring you personalised world-class service almost anywhere. We do all that we can to make sure that the process of buying a Princess is yet another exciting aspect of ownership.

Our specialist dealers have years of experience and unparalleled knowledge of our yachts. For more information on any one of the yachts in our range, please contact your local Princess office. Address and contact details can be found on our **website**.

GLOBAL COVERAGE







STYLING AND ACCESSORIES SUPPLIED BY KIND PERMISSION

OF:

Anna New York

Cristal et Bronze

Cub-ar

Diptyque

Gio Bagnara

Luxury Living

Stelton

Staub

Pickett


Zwilling


PHOTOGRAPHY:

Mike Evans

Quin Bisset

George Edwards





- * Displacements are calculated with 50% fuel and water with liferaft but with no optional equipment fitted or other gear.
- † Maximum speeds will vary depending on cleanliness of hull, condition of sterngear, loading of craft, water and air temperatures, sea conditions and other factors. Speed estimates are therefore given in good faith but without warranty or liability on the part of Princess Yachts Limited. Craft illustrated in this brochure may be fitted with certain optional equipment. Specifications may be changed at any time without notice or liability.
- ‡ Certain specifications, which vary by model, are upgraded on Princess yachts built for use in North America. Thus, specifications and equipment will vary from the information listed in the brochure for North American Princess yachts (e.g. airconditioning and an upgraded generator will be included as standard for all North American models and electric cooking facilities will be supplied in place of gas systems). Please consult the USA Specification Brochure for full details regarding the North American specifications for individual models.



THANK YOU

For more information or to find a distributor, please visit our <u>website</u>.

